

Seminar on National Accounts for Latin America and the Caribbean: The future of Economic Statistics

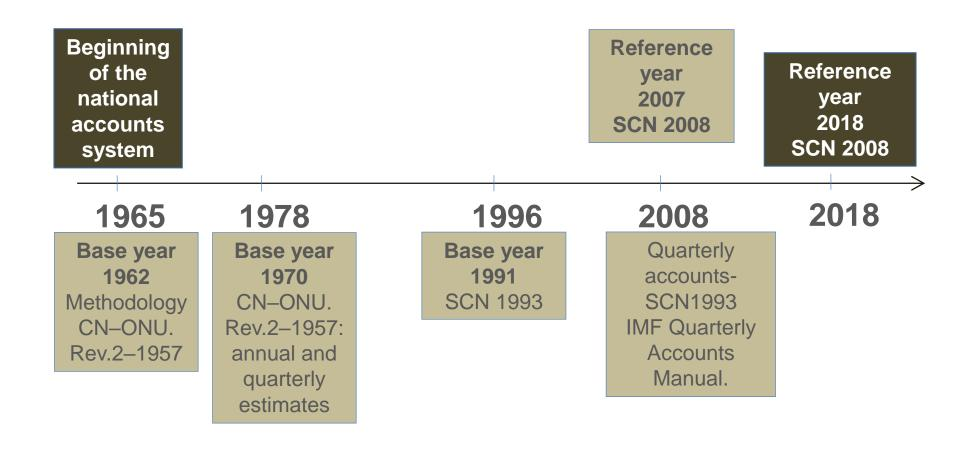
Integrated economic accounts

Central Bank of the Dominican Republic

October 2020

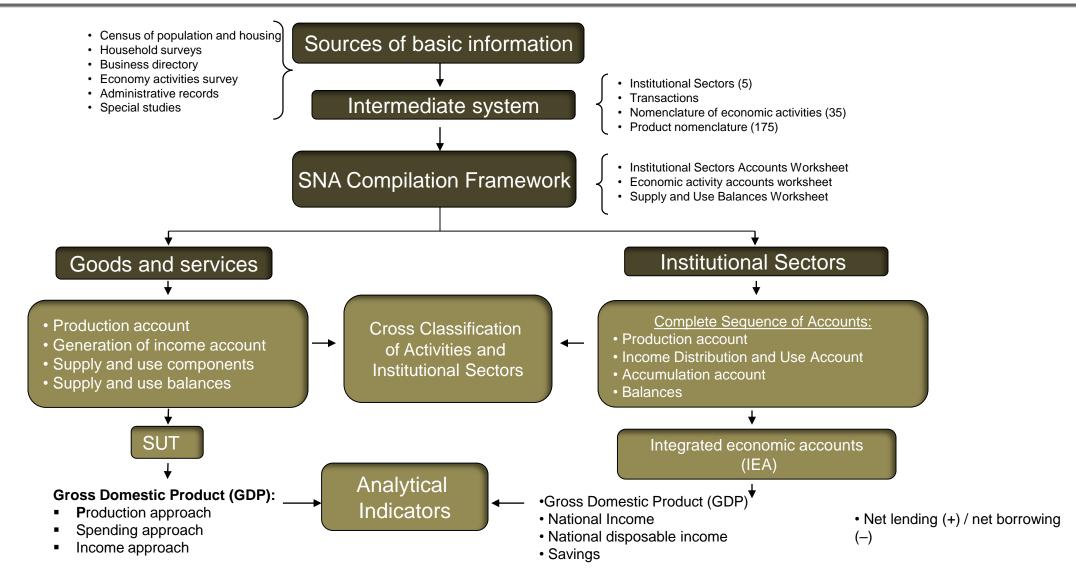


Background of the National Accounts in the DR



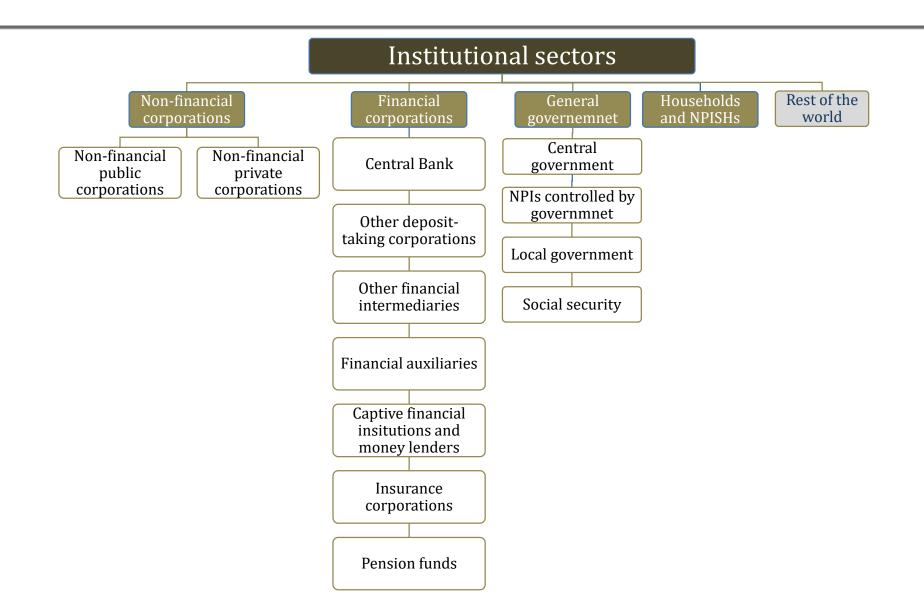


Outline of the process of preparing the new reference year 2007



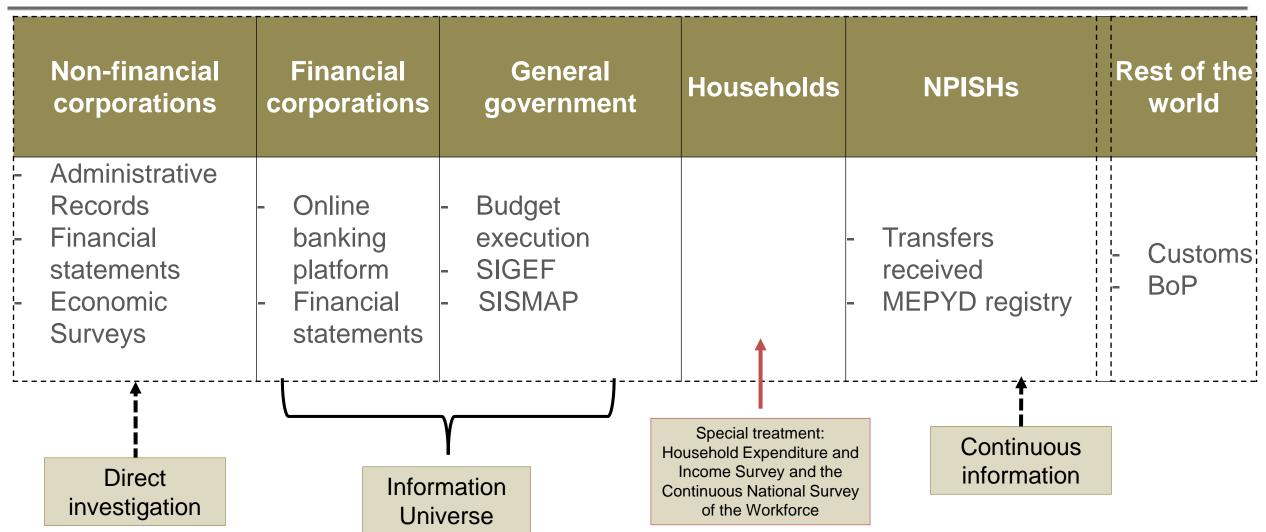


Classification by Institutional Sectors





Information sources





Special treatments

Households Sector

Rest of the World vs BoP Reconciliation

SNFP Information

Financial account



Reference Compilation Project of National Accounts of the Dominican Republic (PCR 2018) - Implications for Integrated Economic Accounts.





Reference Compilation Project of National Accounts of the Dominican Republic (PCR 2018)

Objective

Reflect changes in the national productive structure, and thus maintain the statistical system as an effective instrument for analysis and decision-making for policy makers, different economic sectors, and the general public.

Best international practices suggest updating the reference period of the National Accounts every ten years. The year 2018 has been selected as the reference for the new Dominican national accounts.



Reference Compilation Project of National Accounts of the Dominican Republic (PCR 2018)

Expected products from the reference compilation project:

- Supply and use tables
- Input-Output Matrix
- Social accounting matrices (SAM)
- Gross fixed capital formation by economic activity and by type of good
- Employment matrix
- Institutional sector accounts
- Capital services
- Tourism satellite accounts
- Air emissions and energy enviornmental accounts

Expected products from the follow-up compilations:

- Quaterly supply and use tables
- Input-Output matrix
- Annual institutional sectors accounts
- Quarterly institutional sector (up to capital account and main aggregates for each sector)
- Quarterly GDP: production, expenditure and income approach
- Annual gross fixed capital formation by economic activity and by type of good
- Capital services
- Monthly economic activity indicator and monthly aggregate demand indicator

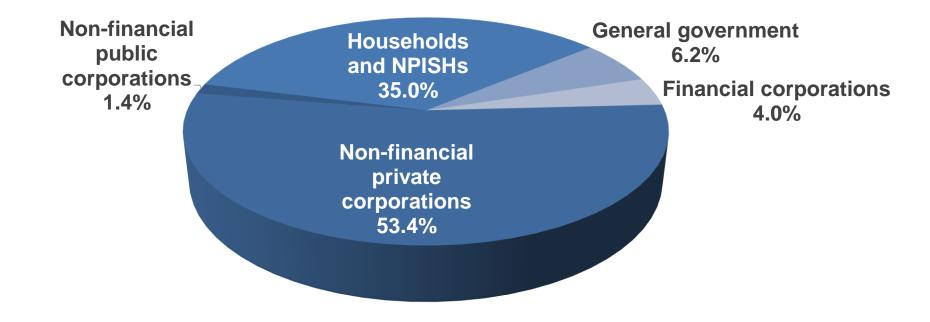


Main findings and relevant results



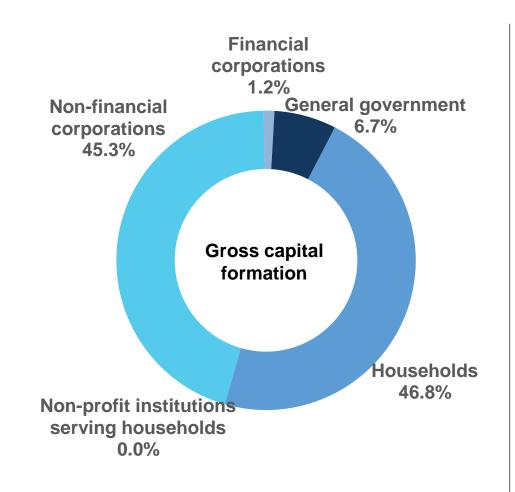


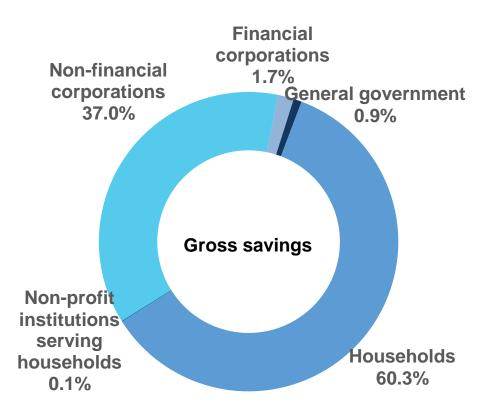
Value Added Institutional Sectors (% total)





Main aggregates by sector 2016



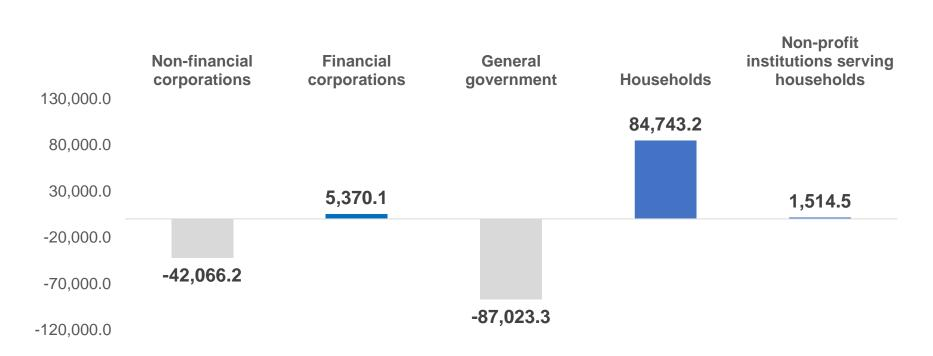




Main aggregates by sector 2016 Millions of RD\$

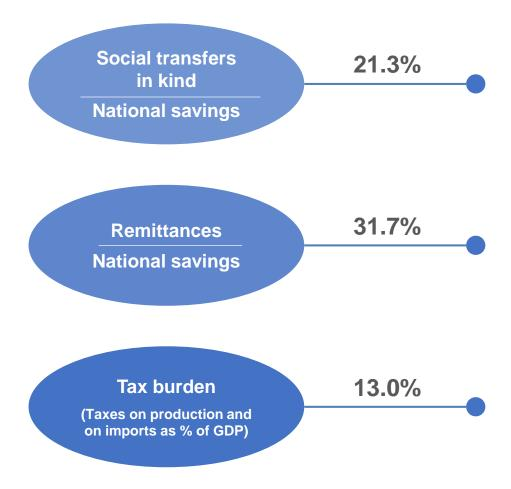


Total for the economy: RD\$ -37,461.5 millions



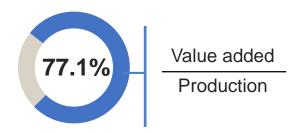


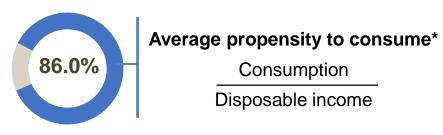
Main economic aggregates 2016

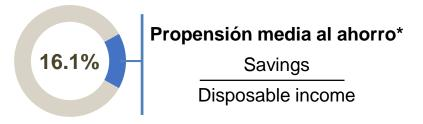


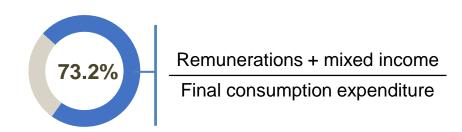


Main aggregates for the household sector 2016











Seminar on National Accounts for Latin America and the Caribbean: The future of Economic Statistics

Integrated economic accounts

Central Bank of the Dominican Republic

October 2020